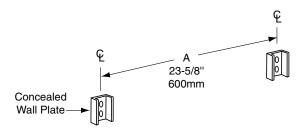
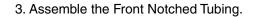
ASSEMBLY INSTRUCTIONS

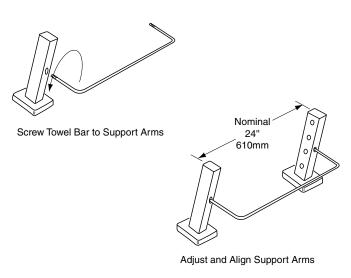
GAMCO SURFACE-MOUNTED TOWEL SHELF WITH TOWEL BAR

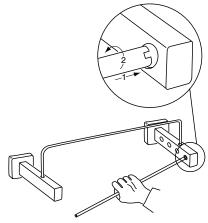
1. Fasten the two Concealed Wall Plates with dimesion A center line to center line.



2. Assemble Towel Bar.

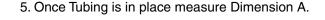


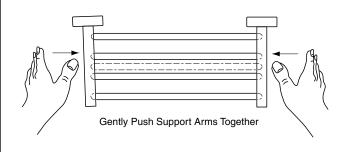


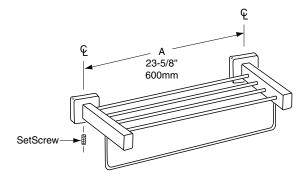


Tubing with notch on each end is inserted into first hole of Support Arms

4. Assemble the remaining Tubing.









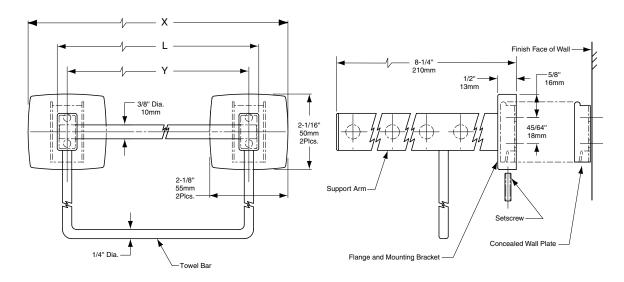
Gamco Commercial Restroom Accessories: A Division of Bobrick, One gamco Place, Durant, OK 74701-1910
For Customer Service Bobrick New York Division Phone: (518) 877-7444; Fax: (518) 877-5029
For Customer Service Bobrick Los Angeles Division Phone: (818) 982-9600; Fax: (818) 503-1102



SURFACE-MOUNTED TOWEL SHELF WITH TOWEL BAR

7676 76767

Specify Model Required: □ Model 7676 Bright polished stainless steel □ Model 76767 Satin-finish stainless steel



STANDARD STOCK SIZES

Model No.	Bar Length L	Overall Length X	Centerline-to- Centerline Y
7676 x 24	24" (610mm)	25-5/8 (650mm)	23-5/8" (600mm)
76767 x 24	24" (610mm)	25-5/8 (650mm)	23-5/8" (600mm)



MATERIALS:

Flanges & Support Arms (2) — 18-8 S, type-304, 22-gauge (0.8mm) stainless steel. Each flange has concealed, 18-gauge (1.2mm) stainless steel mounting bracket. All-welded construction. Secured to wall plates with stainless steel setscrews.

Concealed Wall Plates (2) — 18-8 S, type-304, 19-gauge (1.0mm) stainless steel.

Shelf & Towel Bar — 18-8 S, type-304, heavy-gauge stainless steel. Shelf consists of four seamless 3/8" (9.5mm) diameter tubing with 1/4" (6mm) towel bar below.

INSTALLATION:

To remove concealed wall plates from back of flanges and mounting brackets, loosen locking setscrews. Mount each wall plate so prongs are at top; secure with sheet-metal screws, furnished by manufacturer, at points indicated by an *S*. Engage mounting brackets onto prongs of wall plates, then secure into position by tightening setscrews at bottom of flanges.

Note: Centerline-to-centerline of concealed wall plates must be within 1/16" (1.6mm) of the length dimension.

For plaster or dry wall construction, provide concealed backing to comply with local building codes, then secure unit with screws furnished. For other wall surfaces, provide fiber plugs or expansion shields for use with sheet-metal screws, or provide 1/8" (3mm) toggle bolts or expansion bolts.

SPECIFICATION:

Surface-Mounted Towel Shelf With Towel Bar shall be Model _____ (insert model number) of Gamco Commercial Restroom Accessories, A Division of Bobrick, Durant, OK