

# 180 ES-S TMO

#### Description

Exposed, Sensor Activated Royal® Model Urinal Flushometer with True Mechanical Override, for 1¼" top spud urinals.

#### Flush Cycle

☐ Model 180-1.0 ES-S TMO Low Consumption (1.0 gpf/3.8 Lpf)

☐ Model 180-1.5 ES-S TMO Water Saver (1.5 gpf/5.7 Lpf)

☐ Model 180 ES-S TMO (3.5 gpf/13.2 Lpf)

#### Specifications

Quiet, Exposed, Diaphragm Type, Chrome Plated Urinal Flushometer with the following features:

- PERMEX™ Synthetic Rubber Diaphragm with Dual Filtered Fixed Bypass
- OPTIMA® EL-1500 Self-Adaptive Infrared Sensor with Indicator Light
- "Walk By" Delay of Eight (8) Seconds Prevents Unintentional Flushes
- User Friendly Three (3) Second Flush Delay
- Non-Hold-Open True Mechanical Override
- Non-Hold-Open Integral Solenoid Operator
- Die Cast Sensor Cover Plate with no visible Fasteners (for 2-gang Electrical Box)
- 1" I.P.S. Screwdriver Bak-Chek® Angle Stop
- Free Spinning Vandal Resistant Stop Cap
- Adjustable Tailpiece
- High Back Pressure Vacuum Breaker Flush Connection with One-Piece Bottom Hex Coupling Nut, Spud Coupling and Flange for 1½" Top Spud
- Sweat Solder Adapter with Cover Tube and Cast Wall Flange with Set Screw
- · High Copper, Low Zinc Brass Castings for Dezincification Resistance
- Non-Hold-Open Integral Solenoid Operator, Fixed Metering Bypass and No External Volume Adjustment to Ensure Water Conservation
- Flush Accuracy Controlled by CID™ Technology
- Diaphragm, Stop Seat and Vacuum Breaker molded from PERMEX™ Rubber Compound for Chloramine Resistance

Valve Body, Cover, Tailpiece and Control Stop shall be in conformance with ASTM Alloy Classification for Semi-Red Brass. Valve shall be in compliance with the applicable sections of ASSE 1037. Installation conforms to ADA requirements.

#### Accessories

□ EL-154 Transformer (120 VAC/24 VAC 50 VA)
□ EL-342 Transformer (240 VAC/24 VAC 50 VA)

See Accessories Section and OPTIMA® Accessories Section of the Sloan catalog for details on these and other OPTIMA® Flushometer variations.

#### Fiytures

Consult Sloan for Sloan brand matching fixture options.

This space for Architect/Engineer approval	
Job Name	Date
Model Specified	Quantity
Variations Specified	
Customer/Wholesaler	
Contractor	
Architect	



#### Automatic

Sloan OPTIMA® equipped Flushometers provide the ultimate in sanitary protection and automatic operation. There are no handles to trip or buttons to push. The Flushometer operates by means of an infrared sensor that adapts to its surrounding. Once the user enters the sensor's effective range and then steps away, the Flushometer Solenoid initiates the flushing cycle to flush the fixture.

#### ► Hygienic

User makes no physical contact with the Flushometer surface. Helps control the spread of infectious diseases. 24-Hour Sentinel Flush keeps fixture fresh during periods of nonuse.

#### Economical

Automatic operation provides water usage savings over other flushing devices. Reduces maintenance and operation costs.

#### Practical

Solid state electronic circuitry assures years of dependable, trouble-free operation. The operational components of the Flushometer are identical to a handle activated Royal® Flushometer, proven by over 100 years of experience.

#### Warranty

3 year (limited)

#### Patent Pending







# 180 ES-S TMO

#### Description

Exposed, Sensor Activated Royal® Model Urinal Flushometer with True Mechanical Override, for 11/4" top spud urinals.

#### Flush Cycle

☐ Model 180-1.0 ES-S TMO Low Consumption (1.0 gpf/3.8 Lpf)

☐ Model 180-1.5 ES-S TMO Water Saver (1.5 gpf/5.7 Lpf)

☐ Model 180 ES-S TMO (3.5 gpf/13.2 Lpf)

#### **ELECTRICAL SPECIFICATIONS**

#### Control Circuit

Solid State 24 VAC Input 24 VAC Output 8 Second Arming Delay 24-Hour Sentinel Flush

#### OPTIMA Sensor Range

Nominal 15" - 30" (381 mm - 762 mm) Self-adaptive Window  $\pm$  8" (203 mm)

### Solenoid Operator

24 VAC, 50/60 Hz

#### Transformer

Sloan Part #EL-154 120 VAC, 50/60 Hz Primary 24 VAC, 50/60 Hz Secondary Class II, UL Listed, 50 VA.

Sloan Part #EL-342 240 VAC, 50/60 Hz Primary 24 VAC, 50/60 Hz Secondary Class II, UL Listed, 50 VA.

# EL-1500 SENSOR 24 VAC COIL WIRE 24 VAC COIL UNIT #1

120 VAC

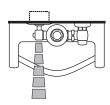
COIL WIRE

One Transformer serves up to ten (10) OPTIMA® Closet/Urinal Flushometers. Specify number of transformers required accordingly.

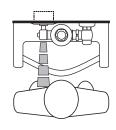
24 VAC COIL

#### **OPERATION**

 A continuous, invisible light beam is emitted from the OPTIMA® Sensor.

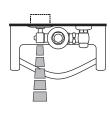


2. As the user enters the beam's effective range (15" to 30") the beam is reflected into the OPTIMA® Scanner Window and transformed into a low voltage electrical circuit. Once activated, the Output Circuit continues in a "hold" mode for as long as the user remains within the effective range of the Sensor.



WIRING DIAGRAM

3. When the user steps away from the OPTIMA® Sensor, the circuit immediately initiates an electrical "one-time" signal that operates the Solenoid. This initiates the flushing cycle to flush the fixture. The Circuit then automatically resets and is ready for the next user.

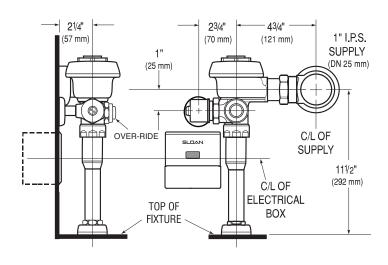


UNIT #2

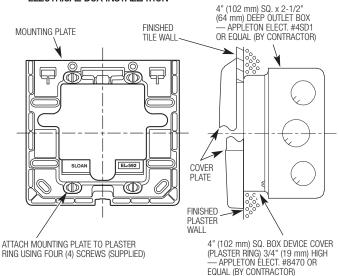
THRU #10

(IF USED)

#### **ROUGH-IN**



# ELECTRICAL BOX INSTALLATION



# SLOAN VALVE COMPANY • 10500 SEYMOUR AVENUE • FRANKLIN PARK, IL 60131