

Royal<sup>®</sup> Model



# 186-1 SFSM

## Single Flush Side Mount

#### Description

Exposed, battery-powered, sensor-activated, urinal flushometer with a single flush side mount unit for 3/4" top spud urinals.

#### **Flush Cycle**

Code No: 3912745

Low Consumption (1.0 gpf/3.8 Lpf)

#### Specifications

Quiet, Exposed, Diaphragm Type, Chrome Plated Urinal Flushometer with the following features:

- PERMEX® Synthetic Rubber Diaphragm with Dual Filtered Fixed Bypass
- ADA Compliant Optima Plus<sup>®</sup> Battery Powered Infrared Sensor for automatic "No Hands" operation
- Chrome Plated Infrared Sensor Housing
- Can be Mounted on either the Left or Right Side of Valve
- True Mechanical Override Flush Button
- "Low Battery" Flashing LED
- "User in View" Flashing LED
- 72-Hour Sentinel Flush
- ¾" I.P.S. Screwdriver Bak-Chek<sup>®</sup> Angle Stop with free spinning, vandal resistant Stop Cap
- Adjustable Tailpiece
- High Back Pressure Vacuum Breaker Flush Connection with One-piece Bottom Hex Coupling Nut
- Spud Coupling and Flange for 3/4" Top Spud
- Sweat Solder Adapter w/Cover Tube and Cast Wall Flange w/Set Screw
- High Copper, Low Zinc Brass Castings for Dezincification Resistance
- Flush Accuracy Controlled by CID Technology
- No External Volume Adjustment to Ensure Water Conservation
- Diaphragm, Stop Seat and Vacuum Breaker Molded from PERMEX Rubber Compound for Chloramine resistance

Valve Body, Tailpiece and Control Stop shall be in conformance with ASTM Alloy Classification for Semi-Red Brass. Valve shall be in compliance with the applicable sections of ASSE 1037, ASME 112.18, ASME 112.19, ANSI 117.1. Installation conforms to ADA requirements.

#### Accessories

See Accessories Section and Optima Plus Accessories Section of the Sloan catalog for details on these and other Optima Plus Flushometer variations.

#### Fixtures

Consult Sloan for Sloan brand matching fixture options.

#### Smart Sense Technology™

Sloan's SFSM Flushometers are equipped with Smart Sense Technology™, which applies extended range and logic techniques to significantly reduce water usage in high use urinal applications; such as when a continuous line of people (or queue) forms. In fact, during a continuous queue, regardardless of the number of users, the maximum amount of water used is only 2.5 gallons, assuming a 0.5 gpf diaphragm kit. Please contact Sloan for specific details.

#### **Automatic Operation**

Sloan's SFSM flushometers are activated via multi-lobular infrared sensor. The sensor sets the flushing mechanism when teh user is detected and completes the flush when the user steps away.

#### Manual Operation

Sloan's SFSM flushometers can also be activated manually by pushing the black TMO button.

#### Service Mode

Features service mode which ignores targets for 10 minutes to enable fixture to be cleaned or serviced.

#### Hygienic

Touchless, sensor activation eliminates the need for user contact except to initiate the True Mechanical Override button when required, to help control the spread of infectious diseases. The 72-Hour Sentinel Flush keeps fixture fresh during periods of non-use.

#### Warranty



| This space for Architect/Engineer approval |  |          |
|--|--|----------|
| Job Name                                   |  | Date     |
| Model Specified                            |  | Quantity |
| Variations Specified                       |  |          |
| Customer/Wholesaler                        |  |          |
| Contractor                                 |  |          |
| Architect                                  |  |          |

The information contained in this document is subject to change without notice.





#### Description

Exposed, battery-powered, sensor-activated, urinal flushometer with a single flush side mount unit for 3/4" top spud urinals.

SFSM Battery Type

Technology™

**Battery Life** 

**Indicator Lights** 

User in View/Low Battery

25-80 psi (172-552 kPa)

(4) Size C Alkaline: Duracell®

with DURALOCK Power Preserve

3 Years @ 3,000 Flushes/Month

Valve Operating Pressure (Flowing)

#### Flush Cycle

□ Royal 186-1 SFSM Low Consumption (1.0 gpf/3.8 Lpf) Code No: 3912745

#### **ELECTRICAL SPECIFICATIONS**

Control Circuit Solid State 6 VDC Input 2-3 Second Arming Delay 72 Hour Sentinel Flush

#### SFSM Sensor Type

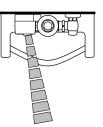
Infrared Convergence Type Object Lock Detection

#### SFSM Sensor Range

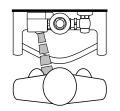
Factory Set at 22" - 42" (559 mm-1067 mm), If Converted to Urinal Range Setting 15"- 30" (381 mm-762 mm)

#### OPERATION

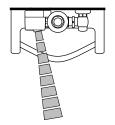
1. A continuous, invisible light beam is emitted from the object lock infrared sensor.



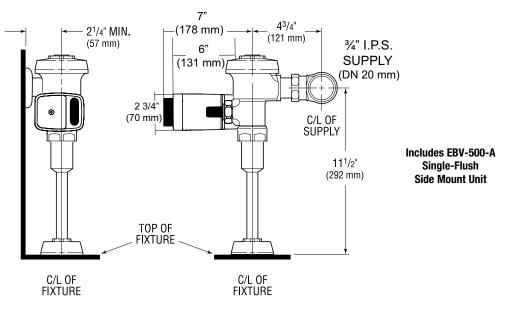
2. As the user enters the beam's effective range, 22" - 42" (559 mm-1067 mm), the object lock infrared sensor senses the user



 When the user steps away from the object lock Infrared sensor, the circuit initiates the flushing cycle to flush the fixture. The circuit then automatically resets and is ready for the next user.



#### **ROUGH-IN**



#### SLOAN • 10500 SEYMOUR AVENUE • FRANKLIN PARK, IL 60131

Phone: 1-800-9-VALVE-9 or 1-847-671-4300 • Fax: 1-800-447-8329 or 1-847-671-4380 • www.sloanvalve.com

© 2014 Sloan Valve Company

Royal 186-1 SFSM 01-14

### SFSM DIMENSIONS

