

Royal® Model



186 SFSM

Single Flush Side Mount

Description

Exposed, battery-powered, sensor-activated, urinal flushometer with a single flush side mount unit for 3/4" top spud urinals.

Flush Cycle

☐ Royal 186-0.125 SFSM Hi Code No: 3912748

High Efficiency (0.125 gpf/0.5 Lpf)

□ Royal 186-0.25 SFSM

High Efficiency (0.25 gpf/1.0 Lpf)

Code No: 3912747

High Efficiency (0.5 gpf/1.9 Lpf)

Code No: 3912746

Specifications

Quiet, Exposed, Diaphragm Type, Chrome Plated Urinal Flushometer with the following features:

- PERMEX® Synthetic Rubber Diaphragm with Dual Filtered Fixed Bypass
- ADA Compliant Optima Plus® Battery Powered Infrared Sensor for automatic "No Hands" operation
- · Chrome Plated Infrared Sensor Housing
- · Can be Mounted on either the Left or Right Side of Valve
- True Mechanical Override Flush Button
- Four (4) Size C Alkaline Batteries included: Duracell® with DURALOCK Power Preserve Technology™-guaranteed for up to 10 years in storage
- · "Low Battery" Flashing LED
- "User in View" Flashing LED
- 72-Hour Sentinel Flush
- ¾" I.P.S. Screwdriver Bak-Chek® Angle Stop with free spinning, vandal resistant Stop Cap
- Adjustable Tailpiece
- High Back Pressure Vacuum Breaker Flush Connection with One-piece Bottom Hex Coupling Nut
- Spud Coupling and Flange for 3/4" Top Spud
- Sweat Solder Adapter w/Cover Tube and Cast Wall Flange w/Set Screw
- High Copper, Low Zinc Brass Castings for Dezincification Resistance
- Flush Accuracy Controlled by CID Technology
- No External Volume Adjustment to Ensure Water Conservation
- Diaphragm, Stop Seat and Vacuum Breaker Molded from PERMEX Rubber Compound for Chloramine resistance

Valve Body, Tailpiece and Control Stop shall be in conformance with ASTM Alloy Classification for Semi-Red Brass. Valve shall be in compliance with the applicable sections of ASSE 1037, ASME 112.18, ASME 112.19, ANSI 117.1. Installation conforms to ADA requirements.

Accessories

See Accessories Section and Optima Plus Accessories Section of the Sloan catalog for details on these and other Optima Plus Flushometer variations.

Fixtures

Consult Sloan for Sloan brand matching fixture options.



Smart Sense Technology™

Sloan's SFSM flushometers are equipped with Smart Sense Technology™, which applies extended range and logic techniques to significantly reduce water usage in high use urinal applications; such as when a continuous line of people (queue) forms. In fact, during a continuous queue, regardardless of the number of users, the maximum amount of water used is only 2.5 gallons, assuming a 0.5 gpf diaphragm kit. Please contact Sloan for specific details.

Automatic Operation

Sloan's SFSM flushometers are activated via multi-lobular infrared sensor. The sensor sets the flushing mechanism when the user is detected and completes the flush when the user steps away.

Manual Operation

Sloan's SFSM flushometers can also be activated manually by pushing the black TMO button.

Service Mode

Features service mode which ignores targets for 10 minutes to enable fixture to be cleaned or serviced.

Hygienic

Touchless, sensor activation eliminates the need for user contact except to initiate the True Mechanical Override button when required, to help control the spread of infectious diseases. The 72-Hour Sentinel Flush keeps fixture fresh during periods of non-use.

Warranty



This space for Architect/Engineer approval	
Job Name	Date
Model Specified	Quantity
Variations Specified	
Customer/Wholesaler	
Contractor	
Architect	



Description

Exposed, battery-powered, sensor-activated, urinal flushometer with a single flush side mount unit for 3/4" top spud urinals.

Flush Cycle

☐ Royal 186-0.125 SFSM

High Efficiency (0.125 gpf/0.5 Lpf)

Code No: 3912748 ☐ Royal 186-0.25 SFSM

High Efficiency (0.25 gpf/1.0 Lpf)

Code No: 3912747

☐ Royal 186-0.5 SFSM High Efficiency (0.5 gpf/1.9 Lpf)

Code No: 3912746

ELECTRICAL SPECIFICATIONS Control Circuit

Solid State

6 VDC Input 2-3 Second Arming Delay 72 Hour Sentinel Flush

SFSM Sensor Type

Infrared Convergence Type Object Lock Detection

SFSM Sensor Range

Factory Set at

22" - 42" (559 mm-1067 mm), If Converted to Urinal Range Setting 15"- 30" (381 mm-762 mm)

SFSM Battery Type

(4) Size C Alkaline: Duracell® with DURALOCK Power Preserve Technology™

Battery Life

3 Years @ 3,000 Flushes/Month

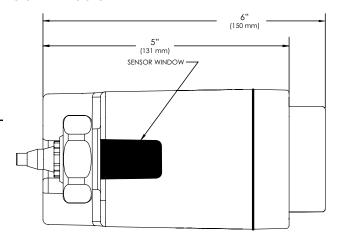
Indicator Lights

User in View/Low Battery

Valve Operating Pressure (Flowing)

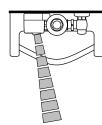
25-80 psi (172-552 kPa)

SFSM DIMENSIONS

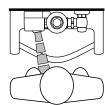


OPERATION

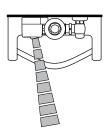
1. A continuous, invisible light beam is emitted from the object lock infrared sensor.



2. As the user enters the beam's effective range, 22" - 42" (559 mm-1067 mm), the object lock infrared sensor senses the user.



3. When the user steps away from the object lock Infrared sensor, the circuit initiates the flushing cycle to flush the fixture. The circuit then automatically resets and is ready for the next user.



ROUGH-IN

