

S59-3200 (HL200) Thermostatic High-Low Valves

- Lead-Free Brass Design
- Reliable Liquid-Filled Thermostat with 10-Year Warranty
- Integral Strainer Checkstops on Inlets
- Adjustable Set Point within Temperature Range
- Accurate Temperature Control to within ±3° F
- Positive Shutoff of Flow in the Event of Cold Supply Line Failure or Thermostat Failure
- · Easy Installation and Serviceability
- Dirt and Lime Resistant
- Factory Assembled and Tested
- Universal Mounting Capability
- Dial Thermometer
- Cabinet Features:
 - 18 Gauge Body & Door
 - Left-Hand Hinge
 - Cylinder Lock
 - Inlet/Outlet Knock-Out Holes for Mounting Flexibility
 - Stainless Steel or Baked White Enamel Finishes
 - Surface-Mounted or Recessed Style with Flange

Valve Specifications

Maximum Operating Pressure

125 PSI (860 kPA)

Maximum Inlet Temperature

200° F (93° C)

Temperat	ure Range	Set Point
Std.	90° F (32° C) to 120° F (49° C)	110° F (43° C)
Low	70° F (21° C) to 100° F (38° C)	80° F (27° C)
High	110° F (43° C) to 140° F (60° C)	130° F (54° C)

Flow Capacities - GPM

Model	Min.			Press	ure Drop	– PSI		
Wionei	Flow*	5	10	15	20	30	45	60
\$59-3200	5.0	60.0	91.0	109.0	127.0	157.0	192.0	220.0

Flow Capacities - L/Min

Model	Min.	Pressure Drop – Bar								
Model	Flow*	.5	1.0	1.5	2.0	2.5	3.0 4.0			
S59-3200	19.0	282.5	405.0	499.5	580.0	651.0	715.5	831.0		

^{*}Recirculation system only (See diagram on Page 2). When properly installed near the hot water source with a **continuously operating** recirculation pump, the valve will maintain set temperature with a .5 GPM (2.0 L/Min) draw from the plumbing system.

Code Compliance and Certifications

ASSE 1017 & cUPC certified.



Engineer's Approval





Lead Free



Page 1 of 4 12/18/2017
This information is subject to change without notice.

Bradley_TMV_HighLow_HL200



Valve Model	
Model	Description
□ \$59-3200	High-Low Thermostatic Mixing Valve

Configurable Valve	Model (select one) Description					
□ HL200	HL200 Thermostatic Mixing Valve with Options					
□ CAB-HL200	HL200 Thermostatic Mixing Valve Cabinet Only					
Optional Valve Sele	ections					
Finish □ R □ C	Rough Brass (standard) Chrome Plated					
Thermostat S L H	Standard Range Thermostat Low Range Thermostat High Range Thermostat					
Bracket □ B □ 0	Wall Mounting Bracket None					
Piped Assembly □ P** □ N** □ 0	Piped Assembly with Inlet and Outlet Shutoff Piped Assembly with Outlet Shutoff None					
Optional Cabinet Se	elections					
Cabinets (includes bracket SS RS SE RE 0	Surface Mount Stainless Steel Recessed Stainless Steel Surface Mount White Enamel Recessed White Enamel None					
Window □ W □ O	Plexi-Glass Window in Door None					

** Chrome plating not available.



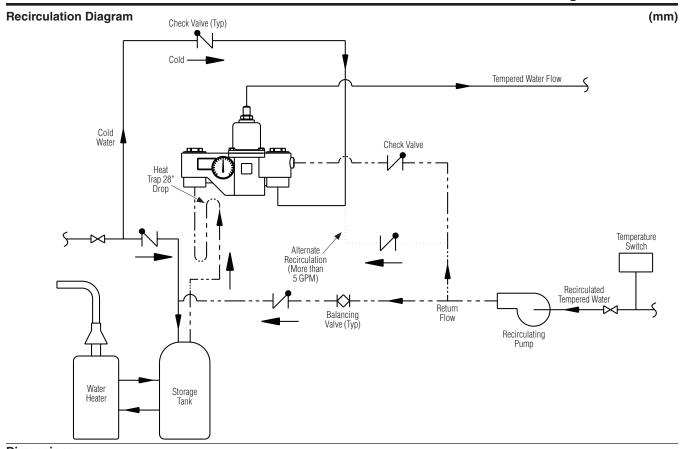
Standard product selections contained within this document are third party CERTIFIED to NSF/ANSI 372 meeting the Lead-Free content requirement.

Any product configured with custom options will be COMPLIANT with NSF/ANSI 372 meeting the Lead-Free content requirement.

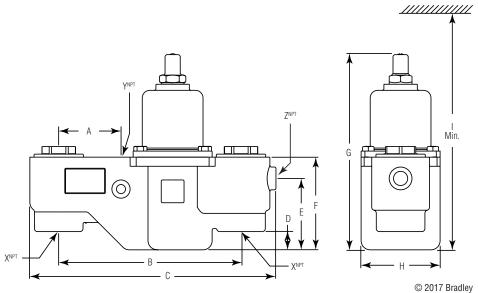
© 2017 Bradley

P.O. Box 309, Menomonee Falls, WI 53052-0309 800 BRADLEY (800 272 3539) +1 262 251 6000 bradleycorp.com





Dimensions													
Model	Α	В	C	D	E	F	G	Н	I	XNPT	YNPT	ZNPT	
S59-3200	3-1/2" (89)	12" (305)	16-1/4" (411)	1-1/2" (38)	4-3/4" (119)	6-1/8" (155)	13" (328)	5-1/4" (132)	19" (483)	2"	2"	3/4"	



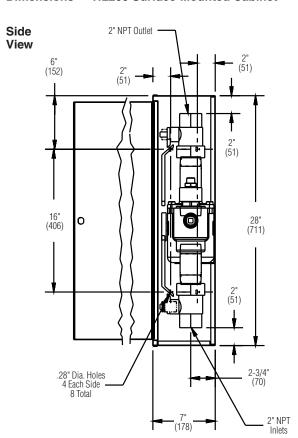
Page 2 of 4 12/18/2017 This information is subject to change without notice. Bradley_TMV_HighLow_HL200

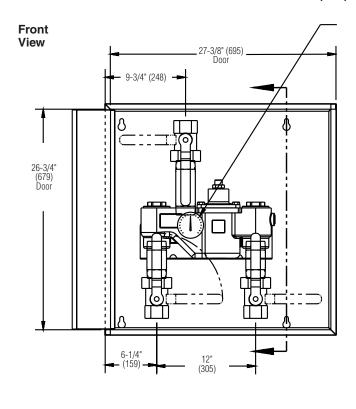
P.O. Box 309, Menomonee Falls, WI 53052-0309 800 BRADLEY (800 272 3539) +1 262 251 6000 bradleycorp.com



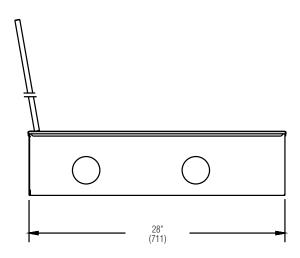
Dimensions — HL200 Surface-Mounted Cabinet

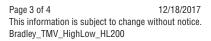
(mm)

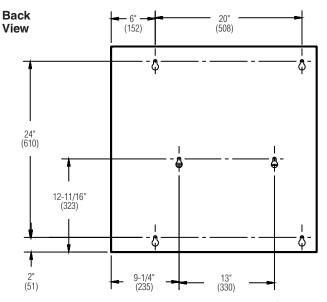




Bottom View







© 2017 Bradley
P.O. Box 309, Menomonee Falls, WI 53052-0309
800 BRADLEY (800 272 3539) +1 262 251 6000
bradleycorp.com



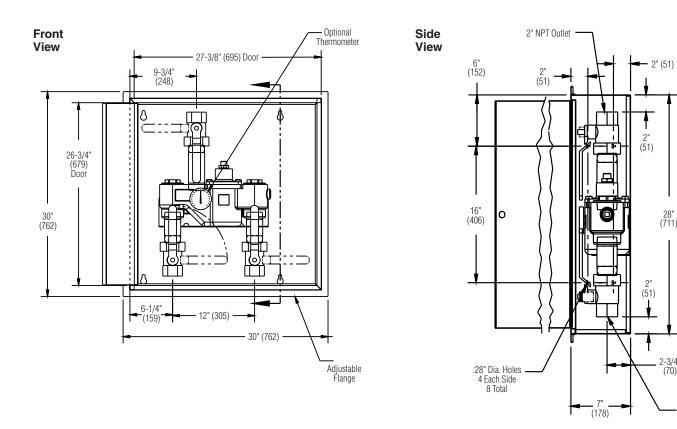
Dimensions — HL200 Recessed Cabinet

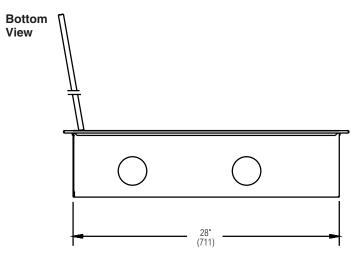
(mm)

28" (711)

2-3/4" (70)

2" NPT Inlets





Page 4 of 4 12/18/2017 This information is subject to change without notice. Bradley_TMV_HighLow_HL200

© 2017 Bradley P.O. Box 309, Menomonee Falls, WI 53052-0309 800 BRADLEY (800 272 3539) +1 262 251 6000 bradleycorp.com